

MS






Technology for better building

m-tec mathis technik gmbh třída 3.května 1273 CZ-763 02 Zlín phone +420 577 100 411 fax +420 577 100 440 info@m-tec.cz · www.m-tec.cz

Batch mixers: high mixing quality at a low price!





MS batch mixers: high mixing quality at a low price!


m-tec mixers work according to the centrifugal principle. The specific construction of the mixer unit (also available with low-wear fittings as required) creates a three-dimensional movement of the particles in the components to be mixed. Temperate mixing of raw materials results in a high mixing quality within a short space of time. The optional use of available agitators, fitted with specialised tools, allows for the successful, trouble-free processing of agglomerates, colour pigments and fibres.

A distinct advantage of this type of mixer is the simple integration into existing units and designs, through outlet nozzles which can be individually customised and positioned as well as the mixer's actual construction. In MS type mixers, the contents of the mixing container are emptied through pneumatically actuated discharge flaps which are integrated into the discharge nozzles, either directly or through a downstream rotary feeder in the subsequent process. This enables a quick and convenient emptying process of the mixing container, whilst providing the option for a measured emptying process in stages through the use of a frequency-controlled rotary feeder. m-tec's patented sealing system with mechanical self-cleaning attribute ensures a 100% seal by virtue of the double-locking flaps mechanism... even with cohesive mixing products.

An under hopper is also optionally available for this type of mixer. The pros: While

the end-product is continuously removed from the under hopper, the mixing of a new batch can already be started, thus significantly optimising processing time in comparison to a mixer with no under hopper.

High mix quality at a low price - MS type mixers are ideal solutions for customers who either rarely switch products or who, in order to save on capital investment, accept manual cleaning or cleaning batches before any formulation change. The actual mixing result is indistinguishable from that of our top MR model!



> MS: Plus points



EasyClean

- Low-residual emptying
- Simple cleaning for product switchovers
- Durability and reliability due to the patented sealing-system with self cleaning effect



EasyWork

 Virtually continuous production due to optional downstream buffer container

- Long mixing shaft seal lifespan due to a specifically developed sealing system
- Long mixing body lifespan due to individual tuning
- Simple, quick replacement of consumer parts
- Low construction height (in comparison with mixers with an end container)



EasyMix

- Temperate product handling owing to specialised mixer blade geometry
- High mixing quality with the shortest mixing times
- High reproducibility of individual loads
- Improved processing of agglomerates, colour pigments and fibres due to optional integration capable agitators
- Simple sampling
- Short emptying time due to optimised geometry



EasyLife

Universal application for almost any mixing task

- Excellent price-performance relationship
- High operational availability owing to long maintenance intervals and its user friendly conceptual design
- Strong reliability and longevity due to established m-tec quality standards in its manufacture



> MS: Technical data

Туре	MS 11	MS 22	MS 45	MS 65	MS 90	MS 150	MS 220	MS 310	MS 460	MS 610	MS 840	MS 1100
					Drive o	output (kW	1)					
Drive a.	-	5,5	7,5	11	15	22	37	45	75	90	132	160
Drive b.	5,5	7,5	11	18,5	30	37	55	75	110	160	200	-
Drive c.	-	-	18,5	30	37	55	75	110	160	200	-	-
					Mixer	speed (rpm	ո)					
n (rpm)	170	155	135	135	135	120	120	113	100	100	90	90
					We	ight (kg)						
Mixer	460	680	1250	1480	1650	2160	3450	4500	5950	7400	11000	14500
Drive a.	-	250	250	450	600	700	950	1350	1600	1800	2600	3000
Drive b.	250	250	450	600	850	950	1250	1600	2250	2950	3100	
Drive c.	-	-	600	850	950	1250	1550	2150	3000	3500	-	-
					A	gitator						
Number	1	1	1	2	3	3	4	4	4	6	6	8

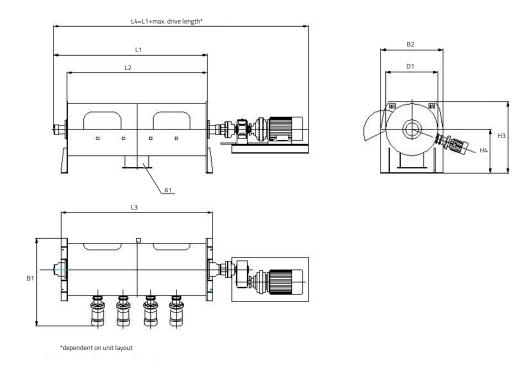
Agitator	for all mixers
(kW)	7,5
ı (rpm)	3000

Other fittings are available upon request. Subject to technical modifications.



Option: agitator quick change system


> MS: Facts



Schematic drawing, shown without inlet nozzles.

Туре	L1	L2	L3	L4	D1	H4	Н3	B1	B2		A1
MS 11	850	665	825	1977	ø 540	760	440	1050	650	□ 300 x 300	-
MS 22	1290	1000	1160	2387	ø 650	870	490	1160	760	□ 400 x 400	-
MS 45	1400	1100	1370	2893	ø 880	1290	790	1500	1100	□ 400 x 400	-
MS 65	1790	1500	1770	3155	ø 880	1290	790	1500	1100	□ 400 x 400	-
MS 90	2290	2000	2270	4245	ø 880	1290	790	1500	1100	□ 400 x 400	□ 500 x 500
MS 150	2290	2000	2280	4245	ø 1110	1550	950	1750	1350	□ 400 x 400	□ 500 x 500
MS 220	3290	3000	3280	5495	ø 1110	1550	950	1750	1350	□ 400 x 400	□ 500 x 500
MS 310	3740	3450	3800	5960	ø 1250	1725	1025	1900	1500	-	□ 500 x 500
MS 460	3290	3000	3500	6241	ø 1635	2130	1250	2200	1800	-	□ 500 x 500
MS 610	4290	4000	4500	7031	ø 1635	2130	1250	2200	1800	-	□ 500 x 500
MS 840	4130	3840	4340	6871	ø 1930	2350	1315	2500	2100	-	□ 500 x 500
MS 1100	5330	5040	5540	8317	ø 1930	2350	1315	2500	2100	-	□ 500 x 500

Subject to technical modifications, all measurements in mm






Picture showing agitator tools



Picture showing mixing tools

	Mixing vol	ume (dm³)	Mixing output (m ³ /h)				
Тур	max	min	150 s loading time	240 s loading time			
MS 11	110	25	2,6	1,6			
MS 22	220	50	5,3	3,3			
MS 45	450	100	10,8	6,7			
MS 65	650	150	15,6	9,7			
MS 90	900	200	21,5	13,5			
MS 150	1500	350	36	22			
MS 220	2200	500	53	33			
MS 310	3100	700	74	46			
MS 460	4600	1000	110	69			
MS 610	6100	1350	146	91			
MS 840	8400	1850	200	126			
MS 1100	11000	2400	260	165			

These output values are for reference only



Picture showing discharge flap